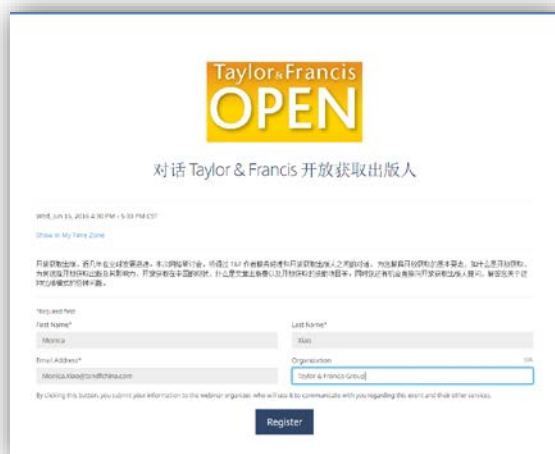


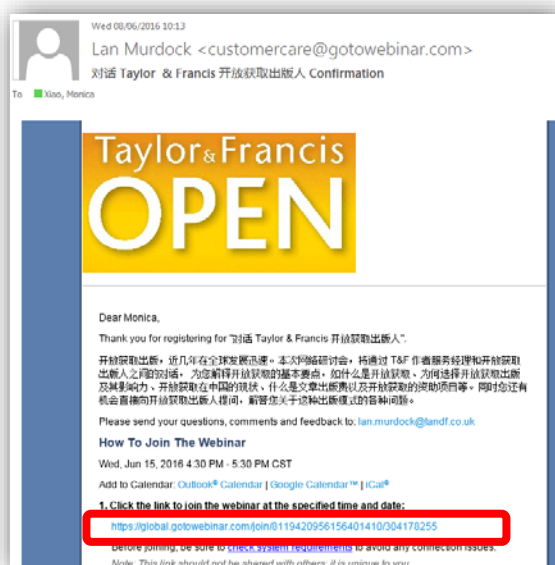
### 参会指南:

1. 报名参会: 提前前往网络课堂[注册网页](#)报名, 填写完成后, 点击 Register。

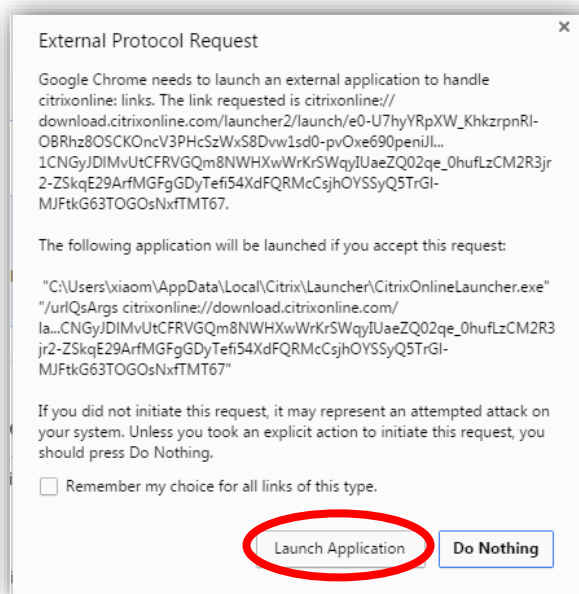


The image shows a registration form for the Taylor & Francis OPEN webinar. The form is titled "Taylor & Francis OPEN" and "对话 Taylor & Francis 开放获取出版人". It includes a date and time: "Wed, Jun 15, 2016 4:30 PM - 5:30 PM CST". Below this, there is a paragraph of text in Chinese. The form fields are: "First Name" (with "Monica" entered), "Last Name" (with "Xiao" entered), "Email Address" (with "Monica.Xiao@tandfonline.com" entered), and "Organization" (with "Taylor & Francis Group" entered). There is a "Register" button at the bottom.

2. 注册后, 您将收到确认邮件, 请留意您的预留邮箱, 查看参会信息, 并妥善保存参会网址。



3. 请于网络研讨会当天, 前往邮件中的参会网址(第一次参会, 请提前 15 分钟安装插件)。在网页弹出窗口中点击 **Launch Application** 确认安装插件, [查看系统要求](#)。



4. 等待插件安装进度条到尽头，出现正在验证会议 ID 窗口即可。



5. 验证结束，桌面右(左)侧将出现网络研讨会控件菜单，参会期间可以通过提问窗口留言，演讲人将解答大家的问题。

